

# Product Range

Mechatronic & Motion Systems



MECHATRONIC & MOTION SYSTEMS





# **Mechatronic & Motion Systems**



Motion Control &	Regenerative Units AEC Series		Industrial gearmotors
Human Machine Interface			A Series
ANG Series	Precision Planetary Gearboxes		C Series
iBMD Series		e Effective line TQFE Series TQFEK Series SL Series LC Series LCK Series MPE Series	F Series
BMS Series BMI Series	TQ Series TQK Series TQF Series TR Series MP Series		VF/W Series
			300 Series
Frequency inverters			Permanent Magnet Synchronous & Synchronous Reluctance Motors
Active Cube Series			
Agile Series			BMD Series
S2U Series		MPEK Series	BCR Series
S2U IP66 Series		KR Series	BSR Series











# The highest level of precision, efficiency and energy optimization.

With almost 20 years of experience in creating dedicated motion control systems, Bonfiglioli has gained a solid reputation as one-stop shop for mechatronic applications in industrial automation.

Bonfiglioli engineering specialists work side by side with customers to develop tailored and forward-thinking integrated solutions, covering the entire motion drive train according to an Industry 4.0 approach.

Thanks to the extensive know-how and the long-term collaboration with key customers, our two centers of excellence, located in Italy and Germany, develop breakthrough mechatronic innovations, including low backlash planetary gearboxes, servomotors, open and closed loop inverters, servo inverters and regenerative inverters.

This, combined with a comprehensive range of Professional Services, enables us to respond to customers' requests with targeted solutions aimed at achieving:

- High efficiency
- High productivity
- Agility
- Easy-to-use drive solutions
- Always up-to-date data for diagnostic, maintenance and predictive analytics
- Low operating costs



# **Mechatronic solutions for all industrial applications**

Our engineering specialists work side by side with customers to create the best possible solution, whether the request is to optimize an existing machine or to develop a new one. Our relationship with customers is based on an active partnership with fast decision-making processes to develop individually-tailored offers.

Our full-range offering provides the necessary products for the development of vertically integrated solutions in a variety of applications, such as material handling, automated storage, textile and packaging. Our team of experts assists customers in designing cost effective and energy efficient machines, aligning performance to meet the specific requirements.









# A complete integrated solution

- Precision Planetary Gearboxes
- Industrial Gearboxes
- PM Synchronous Motors
- Synchronous Reluctance Motors
- Asynchronous motors
- Servo Inverters
- Frequency Inverters
- Energy Regenerative Inverters
- Motion Control
- Industry 4.0 solutions



# Our services

#### **APPLICATION / ENGINEERING**

Assessment and Orientation Engineering and Planning Retrofit and Modernization

# • INSTALLATION / START-UP

On-site assistance Start-up assistance Commissioning

#### AFTER SALES

Maintenance Pre- and post-sale customer service Training

# Industry sector expertise















# **Bonfiglioli Digital Tools**



# **EPLAN**

# Enhance your electrical design

Intense competition is putting pressure on machine builders and system integrators to deliver machines with higher throughput and reduced operating cost in shorter timeframes, leading to a significant increase in the **complexity of the machine design** process.















# System design challenge

Bonfiglioli and EPLAN work together to provide efficient engineering solutions, aimed at reducing the gap between the initial concept and its development, programming and commissioning.

- Better quality of documentation: the EPLAN Data Portal provides users with up-to-date device data from numerous component manufacturers, saving time for manual data collection and minimizing the risks of faulty data.
- Shorter system design times: by including macro-information, function templates, production data and drawings, EPLAN allows users to drag and drop Bonfiglioli drawing templates into their own electrical drawings, reducing the time needed for cabinet planning.

# Bonfiglioli products available on EPLAN data portal



Active Next Generation Series



Active Cube Series



**Agile Series** 



# **SERVOSOFT**

# Develop optimized solutions

Bonfiglioli and SERVOsoft® work together to support customers in sizing complete multi-axis servo systems, including motors, gearboxes and servodrives with 15 mechanisms and up to 50 axes in a shared bus or standalone configuration.





**CUSTOMER** 



**CUSTOMER'S SPECIFICATIONS** 



ANALYSIS OF APPLICATION **NEEDS** 



**PRODUCT** 







**DELIVERY OF** SOLUTION

With Bonfiglioli offering available on SERVOsoft, customers are able to select, size and design their customized and high performance applications. In addition, Bonfiglioli engineering team - thanks to its in-depth knowledge of the products - uses the high level servosizing tool SERVOsoft® to provide a top level customer support service by developing optimized, energy-efficient and tailored engineering solutions to meet individual needs.

#### Benefits

SOLUTIONS

- High level of optimization
- Unique supplier and tailored-made solutions
- Energy-saving solutions
- Tuning of the project in real conditions and further optimization
- Powerful servosizing tool for both customers and Bonfiglioli team

**Motion Control & Human Machine** Interface

# Motion control servo drive



# **ANG Series**

Active Next Generation (ANG) is a motion control application inverter that can be used in servo applications and as frequency inverter. The ANG Series offers a wide power range from 0.25 kW to 400 kW (with parallel connection of drives up to 1200 kW). It can control asynchronous and synchronous motors in open and closed loop operations. Field bus communication and encoder evaluation is always on board, making the Active Next Generation Series the perfect drive for motion control applications in closed loop control like packaging, textile machines, food & beverage, warehouse and material handling. For integration in functional safety environments, ANG offers STO functionality according to SIL 3 and PL e.

# Power supply & Power range

- ANG210: 0.25 9.2 kW / single or three-phase 200 - 240V / 50 - 60 Hz (± 10%)
- ANG410: 0.25 400 kW / threephase 360 - 480V / 50 - 60 Hz (± 10%)
- Parallel connection up to 1200 kW
- ANG510: 160 400 kW / threephase 525V / 50 - 60 Hz (± 10%)
   Parallel connection up to 1200 kW
- ANG610: 160 400 kW / threephase 690V / 50 - 60 Hz (± 10%)
   Parallel connection up to 1200 kW

# Motor control

(open loop or optional closed loop):

- Asynchronous AC motors
- Permanent magnet synchronous (brushless) motors

# Mounting options

- Cabinet mounting for all sizes
- Optional feed-through mounting
- Optional DIN rail mounting frame size 1
- Optional ColdPlate (sizes 1 to 5)
- Optional liquid cooling (sizes 5 to 8)

# Overload capacity

- up to 150% for 60 seconds
- up to 200% for 1 second

# Key features

- Different variants include field bus connection and encoder evaluation
- Plug-in power terminals (up to 3kW)
- Plug-in and programmable control terminals
- DC link connection
- Integrated brake chopper
- Positioning function via field bus (Motion control compatible with CiA 402)
- Cubic interpolation
- Integrated VPLC
- Master/slave function with electronic gear
- Power failure control
- Integrated safe torque off STO (SIL 3 / PL e) function
- Output frequency 0...599 Hz, higher frequencies on request
- Diagnosis and setup via optional keypad or PC software

# **Variants**

Variants automation interface:

- EM-AUT-01: EtherCAT® and Encoder evaluation (TTL, HTL, Resolver, Hiperface, EnDat 2.1)
- EM-AUT-04: EtherCAT®
- EM-AUT-11: PROFINET and Encoder evaluation (TTL, HTL, Resolver, Hiperface, EnDat 2.1)
- EM-AUT-21: Ethernet/IP and Encoder evaluation (TTL, HTL, Resolver, Hiperface, EnDat 2.1)
- EM-AUT-31: Varan and Encoder evaluation (TTL, HTL, Resolver, Hiperface, EnDat 2.1)

# **Options**

- Optional keypad for diagnosis and parameter setup
- Optional PC interface
- Optional accessories like brake resistor, mains chokes, mains filters

# **Enclosure**

• IP20 (EN 60529)

# Motion control servo motor with integrated drive



# **iBMD Series**

iBMD can be controlled by a master or in standalone mode. It reduces both cable and electrical cabinet costs. Total unit size is reduced by more than 35% compared to a classic servo drive solution.

# DC voltage

• 560 V

# Absolute encoders

• Single and multi turn

# Communication interface

CANopen, EtherCAT

# Configurable I/Os on board

- ST-IEC61131 programming
- STO function
- Driver Codesys available

# DC power supply

• 20 A, 40 A

# Degree of protection

• IP65 (EN 60529)

# Power supply

 400 Vac system voltage / 560 Vdc DC link voltage

# Software features

- Positioning function via field bus (motion control compatible with CiA 402)
- Internal PLC programming option for standalone machines
- Interpolated mode
- Gearing functionality
- Electronic cam functionality in combination with motion controllers
- Internal drive and motor protection

# Hardware features

- IP65 design
- KTY temperature evaluation
- Absolute Hiperface encoder
- Optional holding brake
- DC power supply



# **Motion servo gearmotor**



# **BMS Series**

The BMS Series offers revolutionary space-saving machine design, a wider range of options and superior performance due to the synergy between permanent magnets, synchronous motors and precision planetary gearbox technologies. The excellent compactness, high torsional stiffness and low moment of inertia ensure a great operating performance in all applications that demand highly precise positioning, accuracy and efficiency. In addition, the BMS series provides a new and unique compact unit selection method, with optimized catalog combinations, to ensure the maximum output in terms of performance, compactness and drive optimization.

# Rated speed

• 60 up to 875 rpm

# **Technical features**

- 5 gearbox sizes: 060, 070, 090, 130, 160
- 3 overspeed variants: Base, Medium and High
- 6 motor frames and 14 motor sizes

# Backlash

- 1 stage: less than 3 arcmin
- 2 stages: less than 5 arcmin

# Operation

- Continuous duty
- Cyclic operation

# Lubrication

- Life lubricated
- Optionally food grade oil

# Feedback

- 2-pole resolver 8kHz & 10 kHz
- Optical single & multi turn EnDat encoder
- Optical single & multi-turn Hiperface encoder
- Capacitive single & multi-turn Hiperface encoder

# Temperature sensor

- PTC
- KTY 84-130
- PT1000

# **Brake options**

- Holding brake (optional)
- 24 Vdc

# Degree of protection

IP65

# Key features

- Compact design
- High precision and dynamics
- Matching application demands and geared motor operating area, with a smaller servopackage
- Very flexible options

# Maximum acceleration torque (Nm)



# **General Purpose HMI**



# **BMI Series**Human Machine Interface

The BMI Series offers a complete cost effective automation solution that can be fully customized to suit customers' needs. Combined with one of Bonfiglioli drives system, the BMI Series is a powerful solution dedicated to a wide range of applications.

- 7 and 10" display
- Front panel IP 65
- Cost-effective solution
- ABS plastic chassis
- 65.536 colors
- High resolution up to 1024 X 600
- Ethernet and RS232/485 standard



# **High Performance Frequency Inverter**



# **Active Cube Series**

Active Cube (ACU) is the high performance frequency inverter with a wide power range from 0.25 kW to 400 kW (with parallel drive connection up to 1200 kW). It can control asynchronous, synchronous and synchronous reluctance motors in open and closed loop operations. Several optional modules for communication and expansions for I/O control and encoder evaluation make the premium frequency inverter ideal for a wide range of high performance applications, such as warehouse and material handling, automatic storage systems, textile machines, packaging, food & beverage, motion control and hoists and cranes applications. For integration in functional safety environments, ACU offers STO functionality according to SIL 3 and PL e.

# Power supply & Power range

- ACU210: 0.25 9.2 kW / single or three-phase 200 - 240V / 50 - 60 Hz (± 10%)
- ACU410: 0.25 400 kW / threephase 360 - 480V / 50 - 60 Hz (± 10%)
- Parallel connection up to 1200 kW
- ACU510: 160 400 kW / threephase 525V / 50 - 60 Hz (± 10%)
   Parallel connection up to 1200 kW
- ACU610: 160 400 kW / threephase 690V / 50 - 60 Hz (± 10%)
   Parallel connection up to 1200 kW

# Motor control

(open loop or optional closed loop):

- Asynchronous AC motors
- Synchronous Reluctance motors
- Permanent magnet synchronous (brushless) motors

# Mounting options

- Cabinet mounting for all sizes
- Optional feed-through mounting
- Optional DIN rail mounting frame size 1
- Optional ColdPlate (sizes 1 to 5)
- Optional liquid cooling (sizes 5 to 8)

# Overload capacity

- up to 150% for 60 seconds
- up to 200% for 1 second

# Key features

- Optionally expanding series for field bus communication and encoder evaluation
- Plug-in power terminals (up to 3kW)
- Plug-in and programmable control terminals
- DC link connection
- Integrated brake chopper
- Positioning function via field bus (Motion control compatible with CiA 402)
- Integrated VPLC
- Master/slave function with electronic gear
- Power failure control
- Integrated safe torque off STO (SIL 3 / PL e) function
- Output frequency 0...599 Hz, higher frequencies on request
- Diagnosis and setup via optional keypad or PC software

# **Options**

- Different field bus options, such as CANopen, PROFIBUS, Modbus, EtherCAT, PROFINET, Varan
- Optional I/O extensions for additional digital and analogue inputs & outputs
- Optional keypad for diagnostics and parameter setup
- Optional PC interface
- Optional accessories like brake resistor, mains chokes, mains filters

# **Enclosure**

• IP20 (EN 60529)

# **Standard Frequency Inverter**



# **Agile Series**

The Agile (AGL) Series is a flexible compromise for standard applications, such as warehouse and material handling (for example glass, wood, marble), textile machines, food & beverage, packaging, ceramic and hoists applications. The Agile Frequency Inverter Series has three mechanical sizes for power ranges between 0.12 and 11 kW, with open loop control for asynchronous and synchronous motors. For integration into functional safety environments, AGL offers STO functionality according to SIL 2 and PL d.

# Power supply & Power range

- AGL202: 0.12 3 kW / single-phase 200 V... 240 V / 50 - 60 Hz (± 10%) 0.25 - 7.5 kW / three-phase 200 V ... 240 V / 50 - 60 Hz (± 10%)
- AGL402: 0.25 11 kW / three-phase 320 V... 530 V / 50 - 60 Hz (± 10%)

#### Motor control

(open loop):

- Asynchronous AC motors
- Permanent magnet synchronous (brushless) motors

# Mounting options

- Cabinet mounting for all sizes
- Optional feed-through mounting
- Optional DIN rail mounting frame size 1
- Optional ColdPlate

# Overload capacity

- up to 150% for 60 seconds
- up to 200% for 1 second

# **Key features**

- Optionally expanding series for field bus communication
- Sensorless control of synchronous and asynchronous motors
- Modbus and Systembus onboard
- DC link connection
- Integrated brake chopper
- Power failure control
- Programmable PI controller
- Integrated VPLC
- Master/slave function with electronic gear
- Integrated safe torque off STO (SIL 2 / PL d) function
- Energy saving function
- Intelligent current limits
- Output frequency 0...599 Hz, higher frequencies on request
- Diagnostics and setup via integrated keypad and integrated service interface for PC connection

# **Options**

- Different field bus options, such as CANopen, PROFIBUS, Modbus
- Optional accessories like brake resistor, mains chokes, mains filters
- Optional PC connection set

# **Enclosure**

IP20 (EN 60529)

# **Basic Frequency Inverter**



# **S2U Series**

Our S2U frequency inverters are designed for simple handling applications and are quickly integrated into your machines. The S2U frequency inverter is available in two mechanical sizes ranging from 0.20 kW to 2.2 kW for 230 V single phase operations. S2U is already preset for corresponding open loop controlled asynchronous motors. You can also adjust the basic behavior of the drive with a set of 30 parameters. S2U is our solution for compact and economic applications, such as pumps, fans and material handling including packaging and textile machines.

# Power supply & Power range

• S2U230S: 0.2 - 2.2 kW / single-phase 200 - 240V (+10%-15%) / 50 or 60 Hz

# Motor control

(open loop):

Asynchronous AC motors

# Mounting options

- Cabinet mounting for all sizes
- Optional DIN rail mounting frame size 1 & 2

# Overload capacity

• up to 150% for 60 seconds

# Key features

- Sensorless control of asynchronous motors
- Modbus onboard
- Reference speed via analogue inputs or integrated potentiometer
- Small amount of parameters for simple setup or optional advanced and more flexible parameter setup
- Power failure control
- Output frequency 0...650 Hz
- Diagnostics and setup via integrated keypad and integrated service interface for PC connection

# **Options**

- Optional accessories, such as mains chokes, mains filters
- Optional PC connection set

# **Enclosure**

• IP20 (EN 60529)

# **Basic Frequency Inverter IP66**



# S2U IP66 Series

The S2U IP66 frequency inverter series is available in three mechanical sizes, ranging from 0.40 kW to 18.5 kW. S2U is already preset for corresponding open loop controlled asynchronous motors. S2U IP66 is our compact, robust and economic solution for applications operating in harsh environments, such as pumps, fans and conveyor belts. S2U IP66 frequency inverter, with a simple change of the advanced parameter settings, is also suitable for packaging, textile, material processing, woodworking and food & beverage applications. The heat sink function is specifically designed for extreme environmental conditions such as dust, humidity, and cleaning chemicals.

# Power supply & Power range

- S2U230T-..(F) IP66: 0.4 2.2 kW / single-phase 200 240V (+10%-15%) / 50 or 60 Hz
- S2U400T-..F IP66: 0.75 18.5 kW / three-phase 380 480V (+10%-15%) / 50 or 60 Hz

# Motor control

(open loop):

Asynchronous AC motors

# Mounting options

• Cabinet or field mounting for all sizes

# Overload capacity

• up to 150% for 60 seconds

# Key features

- Solution for harsh environments
- Sensorless control of asynchronous motors
- Integrated brake chopper
- Fire override mode selectable via parameter setup
- Reference speed via analogue inputs or integrated potentiometer
- Modbus onboard
- Small amount of parameters for simple setup or optional advanced and more flexible parameter setup
- Integrated PLC function with Ladder programming
- Output frequency 0...599 Hz
- Diagnostics and setup via integrated keypad and integrated service interface for PC connection

# **Options**

- Optional accessories, such as brake resistor, mains chokes, mains filters
- Optional PC connection set

# **Enclosure**

• IP66 (EN 60529)

# Regenerative Units

# Regenerative drive



# **AEC Series**

Decades of experience in electronic industrial drives and renewable energy have enabled Bonfiglioli to offer an effective solution for recovering braking energy. This solution comes as the new Active Regenerative System inverters (AEC). In a large number of electrically controlled industrial applications, inertia in moving mechanisms can drive electric motors acting as brakes. They convert kinetic energy into electrical energy. In regenerative processes, this energy is returned to the grid.

# Power range

9.7 ... 173.2 kVA
 3-phase 320V ... 440V
 45Hz ... 66Hz

# Overload capacity

• 150% for 1 min

# Enclosure

• IP20 (EN 60529)

# Main hardware features

- DC link connection
- Adjustable input and regenerative power control
- Short-circuit and earth-fault resistance
- Configurable control terminals

#### Bus communication

 RS232, RS485, Profibus-DP, CANopen

# Operating panel

Removable KP500 keypad

# PC software

VPlus for Windows operating systems

# Software features

- Adjustable displacement factor (sinusoidal)
- Harmonic distortion factor <3% (sinusoidal)
- Adjustable DC link voltage (sinusoidal)
- Power factor ~0.9 (square wave)
- Automatic network synchronization
- Operation independent of phase sequence
- Performance and load characteristics curve

# Hardware features

- Integrated dynamic braking module
- DC link connection
- Plug-in and programmable control terminals
- 6 digital inputs, 1 multifunction input
- 1 digital output, 1 multifunction output, 1 relay output (changeover contact)

- Input and regenerative power with sinusoidal current
- Regenerative power with squarewave current

# **Precision Planetary** Gearboxes **(P)** Performance line **(E)** Effective line

# **Precision planetary inline gearboxes**





# **TQ Series**

The TQ precision planetary gearbox features a higher positioning. Whether torque, robustness or precision are a requirement, this top class product scores in every category. TQ is particularly suited for the highly demanding requirements of servo systems, such as fast dynamics and frequent reverse motion, precise position and motion control, high numbers of start/stops, and high compactness level. This gearbox's technical design allows high axial and radial loads on the output shaft and very quiet operation. The main sectors the new TQ serves are: industrial automation systems, robotics, machine tools, packaging machines, or other applications requiring high performance servo drive systems.

# Gear ratios

1 stage: 3 ... 102 stages: 16 ... 100

# Degree of protection

IP65

# Backlash

- 1 stage: less than 2 arcmin
- 2 stages: less than 3 arcmin

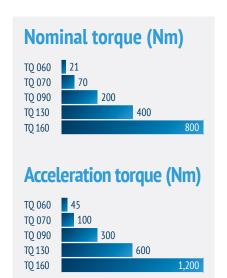
# Max radial force

• 1,850 ... 15,000 N

# Input speed

• Up to 6,000 min-1

- Designed for continuous duty & cyclic operation
- Life lubricated
- Optionally food grade oil
- Quiet operation
- Universal design allows any mounting orientation



# **Precision planetary right angle gearboxes**





# **TQK Series**

The TQK precision planetary gearbox features a higher positioning. Whether torque, robustness or precision are a requirement, this top class product scores in every category and represents the solution for the issues of space often posed by increasing machine compactness. TQK is particularly suited for the highly demanding requirements of servo systems, such as fast dynamic response, frequent reverse motion, precise position and motion control, high number of starts/stops, and high compactness level. This gearbox's technical design also allows high axial and radial loads on the output shaft and very quiet operation.

# Gear ratios

1 stage: 3 ... 102 stages: 16 ... 100

# Degree of protection

IP65

# Backlash

2 stages: less than 4 arcmin3 stages: less than 6 arcmin


# Max radial force

• 1,850 ... 15,000 N

# Input speed

• Up to 6,000 min-1

- Designed for continuous duty & cyclic operation
- Life lubricated
- Optionally food grade oil
- Quiet operation
- Universal design allows any mounting orientation



# **Precision planetary inline gearboxes**





# **TQF Series**

This planetary gearbox is particularly well-suited to high positioning accuracy, dynamics and compact solutions for motion control, automation, and robotics. Highest torsional stiffness, reduced backlash, highest tilting moment, highest overload and compactness are the main characteristics of this excellent product. Typical applications for TQF reducers include: precision rotary axis drives, traveling gantries & columns and material handling axis drives.

# Gear ratios

1 stage: 3 ... 102 stages: 16 ... 100

# Degree of protection

IP65

# Backlash

- 1 stage: less than 3 arcmin
- 2 stages: less than 5 arcmin


# Max radial force

• 2,400 ... 29,000 N

# Input speed

• Up to 6,000 min-1

- High torsional stiffness
- High tilting moment
- Reduced backlash
- Designed for continuous duty & cyclic operation
- Life lubricated
- Optionally food grade oil
- Quiet operation
- Universal design allows any mounting orientation



# Precision planetary in-line & right angle gearboxes





# **TR Series**

TR precision planetary gearboxes are the benchmark for optimal performance and top reliability. Very low backlash, smooth operation, easy motor assembly and numerous product configurations as standard options are some of the many outstanding features of the TR precision planetary gearbox series. This versatile series has multiple configurations available: free input shaft, right angle in input, right angle in output.

# Gear ratios

• 3 ... 1000

# Degree of protection

IP65

# Backlash

- 1 stage: less than 3 arcmin
- 2 stages: less than 3 arcmin
- 3 stages: less than 3 arcmin
- 4 stages: less than 5 arcmin

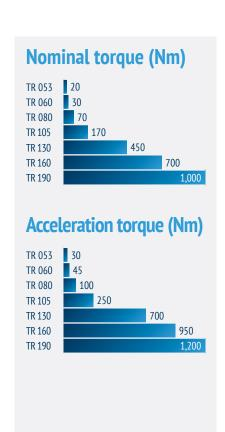
# Max radial force

• 500 ... 14,000 N

# Input speed

• Up to 6,000 min-1

- Designed for continuous duty & cyclic operation
- Life lubricated
- Option for food grade oil
- Quiet operation



# Precision planetary in-line & right angle gearboxes





# **MP Series**

MP precision planetary gearboxes are the benchmark for optimal performance and top reliability. Reduced backlash, smooth operation, easy motor assembly and numerous product configurations as standard options are some of the many outstanding features of the MP planetary precision gearbox series. This versatile series has multiple configurations available: free input shaft, right angle in input, right angle in output.

# Gear ratios

• 3 ... 1000

# Degree of protection

IP65

# Backlash

- 1 stage: less than 10 arcmin
- 2 stages: less than 10 arcmin
- 3 stages: less than 12 arcmin
- 4 stages: less than 12 arcmin


# Input speed

• Up to 6,000 min<sup>-1</sup>

# Maximum radial force


• 200 - 14000 N

- Designed for continuous duty & cyclic operation
- Life lubricated
- Optionally food grade oil
- Quiet operation
- Universal design allows any mounting orientation



# **Precision planetary inline gearboxes**





# **TQFE Series**

The TQFE series combines exceptional compactness with a standardized flange interface, ensuring a quick and easy mounting suitable for a wide variety of applications.

With TQFE it is possible to have high levels of performance and precision at an optimum value-price ratio.

# Gear ratios

- 1 stage: 3 ... 10
- 2 stages: 9 ... 100

# Degree of protection

• IP54

# Backlash

- 1 stage: less than 5 arcmin
- 2 stages: less than 7 arcmin


# Max radial force

• 550 ... 2,500 N

# Input speed

• Up to 6,000 min<sup>-1</sup>

- Designed for continuous duty & cyclic operation
- Life lubricated
- Optionally food grade oil
- Easy and quick installation
- Standardized flange for great compatibility



# **Precision planetary right angle gearboxes**





# **TQFEK Series**

The TQFEK series offers optimized performance and features at an optimum value-price ratio.

Exceptionally compact and standardized flange interface combined with optimal positioning accuracy make it suitable for a wide range of industrial applications.

Its right angle-design allows more compact layouts for spacesaving.

# Gear ratios

- 1 stage: 3 ... 10
- 2 stages: 9 ... 100

# Degree of protection

• IP54

# Backlash

- 1 stage: less than 7 arcmin
- 2 stages: less than 9 arcmin


# Max radial force

• 550 ... 2,500 N

# Input speed

• Up to 6,000 min<sup>-1</sup>

- Designed for continuous duty & cyclic operation
- Life lubricated
- Optionally food grade oil
- Easy and quick installation
- Standardized flange for great compatibility
- Compact design for space-saving



# **Precision planetary inline gearboxes**





# **SL Series**

The SL precision planetary gearbox for pulley drives has no rivals when it comes to compactness, efficiency and optimization for timed belt pulley drive systems. The enhanced performance option ensures important downsizing in many applications where a higher transmissible output torque was virtually impossible. Transmissible torque is now improved by up to 40%.

# Gear ratios

- 1 stage: 3 ... 10
- 2 stages: 9 ... 100

# Degree of protection

IP64

# Backlash

- 1 stage: less than 6 arcmin
- 2 stages: less than 8 arcmin

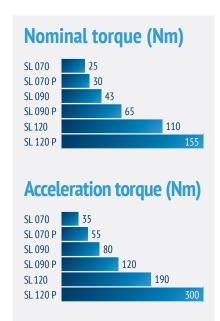
# Max radial force

• 6,000 ... 15,000 N

# Input speed

• Up to 6,000 min<sup>-1</sup>

- Designed for continuous duty & cyclic operation
- Life lubricated
- Optionally food grade oil
- Universal design that allows any mounting orientation



# **Precision planetary inline gearboxes**





# **LC Series**

LC precision planetary gearboxes represent a flexible solution and valuable alternative with optimal performance and reliability levels. The enhanced performance option ensures important downsizing in many applications where a higher transmissible output torque was virtually impossible. Transmissible torque is now improved by up to 40%.

# Gear ratios

1 stage: 3 ... 102 stages: 16 ... 100

# Degree of protection

IP64

# Backlash

- 1 stage: less than 6 arcmin
- 2 stages: less than 8 arcmin


# Max radial force

• 500 ... 6,000 N

# Input speed

• Up to 6,000 min-1

- Designed for continuous duty & cyclic operation
- Life lubricated
- Optionally food grade oil
- Universal design that allows any mounting orientation



# **Precision planetary right angle gearboxes**





# **LCK Series**

LCK precision planetary right angle gearboxes represent a flexible solution and valuable alternative with optimal performance and reliability levels. Right-angle layout is the solution to space issues often posed by increasingly compact machines. The enhanced performance option ensures important downsizing in many applications where a higher transmissible output torque was virtually impossible. Transmissible torque is now improved by up to 40%.

# Gear ratios

2 stage: 6 ... 203 stages: 24 ... 100

# Degree of protection

IP64

# Backlash

2 stages: less than 6 arcmin3 stages: less than 8 arcmin


# Max radial force

• 500 ... 6,000 N

# Input speed

• Up to 5,000 min<sup>-1</sup>

- Designed for continuous duty & cyclic operation
- Life lubricated
- Optionally food grade oil
- Universal design that allows any mounting orientation



# **Precision planetary inline gearboxes**





# **MPE Series**

The MPE series offers cost-effective solutions for applications that require medium levels of positioning accuracy. It offers high flexibility in terms of sizes, ratios and mounting configurations for a variety of applications requirements. The output design in line with market standards ensures great compatibility for easy retrofits and a high level of freedom in projects development.

# Gear ratios

- 1 stage: 3 ... 10
- 2 stages: 9 ... 100

# Degree of protection

• IP54

# Backlash

- 1 stage: less than 5 arcmin
- 2 stages: less than 7 arcmin


# Max radial force

• 220 ... 2,000 N

# Input speed

• Up to 6,000 min-1

- High compatibility for easy retrofits
- Suitable for a variety of applications thanks to great flexibility



# **Precision planetary right angle gearboxes**





# **MPEK Series**

The MPEK Series offers medium levels of performance and position accuracy at a competitive value-price ratio. The output design in line with market standards ensures great compatibility for easy retrofits and a high level of freedom in projects development. Its right angle-design allows more compact layouts for space-saving.

# Gear ratios

• 2 stages: 3 ... 10

• 3 stages: 9 ... 100

# Degree of protection

• IP54

# Backlash

• 2 stages: less than 7 arcmin

• 3 stages: less than 9 arcmin


# Max radial force

• 220 ... 2,000 N

# Input speed

• Up to 6,000 min<sup>-1</sup>

- High compatibility for easy retrofits
- Suitable for a variety of applications thanks to great flexibility
- Compact design for space-saving



# **Precision planetary right angle gearboxes**





# **KR Series**

This flexible, cost-effective series represents an alternative for applications that demand compactness and medium precision at a very competitive price. This series is very versatile and offers multiple configurations: solid/hollow shaft; single/double shaft extension; shrink disk version; flange option, etc.

# Gear ratios

• 1 stage: ratio 1; 2; 5

# Degree of protection

• IP65

# Standard backlash

• 1 stage: less than 8 arcmin


# Max radial force

• 500 ... 5,500 N

# Input speed

• Up to 5,000 min<sup>-1</sup>

- Designed for continuous duty & cyclic operation
- Life lubricated
- Option for food grade oil
- Quiet operation







For over 60 years, we've been supporting our customers with solutions that perfectly match any industrial applications requirement. Bonfiglioli industrial gearmotors combine high efficiency, reliability, low maintenance costs and the widest torque range available on the market.

HELICAL BEVEL
GEARMOTORS & GEAR UNITS

# **A Series**

# Torque range

• 100 ... 14,000 Nm

# Gear ratios

• 4.9 ... 1,715

# Mechanical rating

• 0.22 ...150 kW

UNIVERSAL WORM
GEARMOTORS & GEAR UNITS

# **VF/W Series**

# Torque range

• 13 ... 7,100 Nm

# Gear ratios

• 7 - 300 ... 2,300

# Mechanical rating

• 0.04 ...75 kW

IN-LINE GEARMOTORS & GEAR UNITS

# **C** Series

# Torque range

• 45 ... 12,000 Nm

# Gear ratios

• 2.6 ... 1,481

# Mechanical rating

• 0.09 ... 213 kW

HELICAL PARALLEL-SHAFT GEARMOTORS & GEAR UNITS

# **F** Series

# Torque range

• 140 ... 14,000 Nm

# Gear ratios

• 6.4 ... 2,099

# Mechanical rating

• 0.09 ... 123 kW

INDUSTRIAL PLANETARY
GEARMOTORS & GEAR UNITS

# **300M Series**

# Torque range

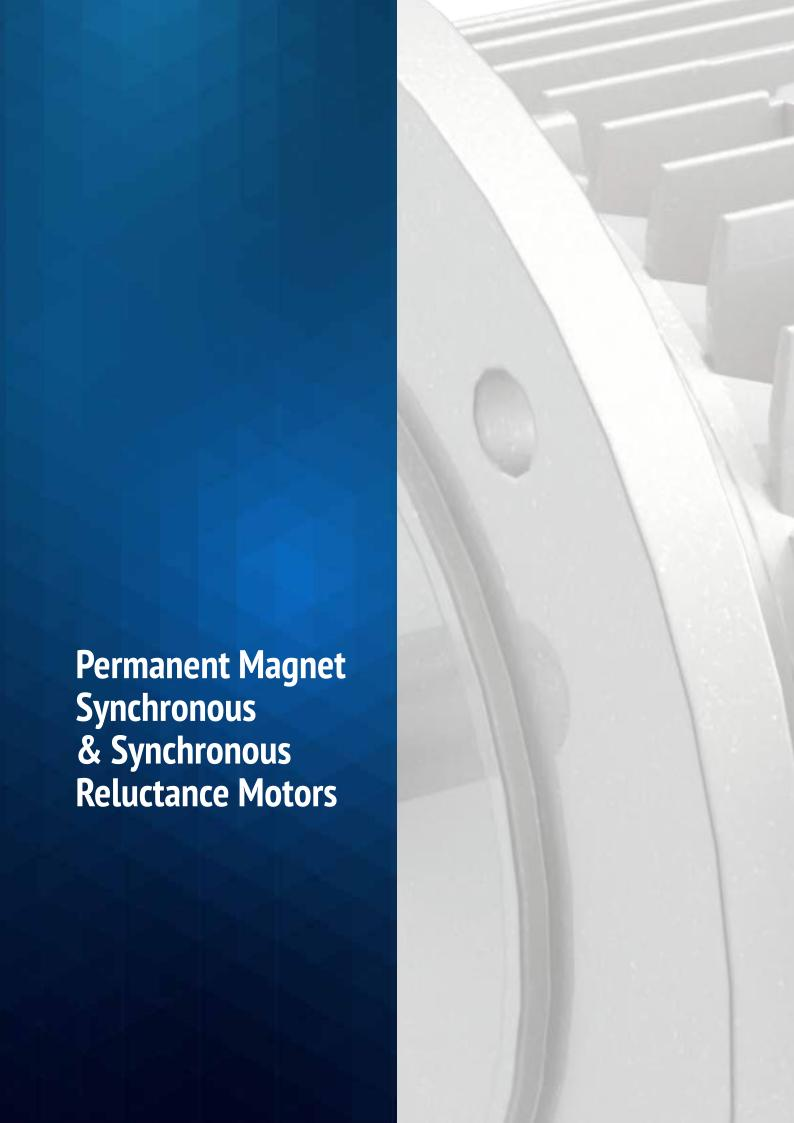
• 1,250 ... 1,286,000 Nm

# Gear ratios


• 3.4 ... 2,916

# Mechanical rating

• up to 1,050 kW



# **Synchronous servomotor**



# **BMD Series**

BMD servomotors are permanent magnet synchronous motors with highly compact dimensions and low inertia. They meet the most stringent demands for precision, dynamics and speed settings thanks to their high-quality neodymium iron boron rare-earth magnets and our excellent design. The motors are equipped with the latest encoder technology and are optimized for operation with frequency inverters and precision planetary gearboxes, offering an excellent synergy. More modularity is given by the many available options.

# Power supply

• 230, 400 Vac

# Rated speed

• 1600, 3000, 4500, 5500, 6000 rpm

# Feedback

- 2-pole resolver 8kHz & 10 kHz
- Optical absolute single & multi turn EnDat encoder
- Optical single & multi-turn Hiperface encoder
- Capacitive absolute single and multiturn Hiperface encoder

# Temperature sensor

- PTC
- KTY 84-130
- PT1000

# Degree of protection

- IP65
- IP67 (optional)

# Inertia

• 0. 2 ... 47 (kgm<sup>2</sup> x 10<sup>-4</sup>)

# Holding brake (optional)

• 24 Vdc

# Additional flywheel (optional)

• 0. 5 ... 70 (Kgm<sup>2</sup> x 10<sup>-4</sup>)

# Forced ventilation (optional)

- 24 Vdc
- 230 Vac



# **Synchronous servomotor**



# **BCR Series**

BCR high-performance servomotors are designed to satisfy the needs of continuous and transient high torque applications. A wide torque range and above-average instantaneous overload ratings make BCR servomotors robust enough for even the most demanding drive applications. Equipped with IP65 push-pull connectors (IP67 connectors are optional), in conformity with EMC requirements, and with a PTC temperature probe with reinforced insulation, these motors guarantee secure electrical connection under all ambient operating conditions.

# Power supply

• 230, 400 Vac

# Rated speed

 2000, 3000, 4500 rpm (depending on selected torque)

# Sizes

• 7 flange sizes

# Feedback

- Resolver (default)
- Optional Hiperface encoder (singleor multi-turn)

# Temperature sensor

PTC included

# Degree of protection

- IP65
- IP67 (optional)

# Inertia

• 0.06 ...190 (kgm<sup>2</sup> x 10<sup>-4</sup>)

# DC brake (optional)

• 24 Vdc

- High torque range
- Small inertia
- Resolver onboard by default



# **Synchronous reluctance motors**



# **BSR Series**

The synchronous reluctance motor guarantees a sustainable energy-saving solution that decreases the overall environmental impact, thanks to the absence of magnets and increased efficiency. Reduced operating costs allow a fast return on investment. This product benefits from the proven simplicity and reliability of induction motors and the higher efficiency of synchronous motors.

# Sizes

- High efficiency package
   71C ... 132 MB
- High output package71C ... 132 MA

# Rated motor power

- High efficiency package 0.37 ... 9.2 kW
- High output package 0.55 ... 18.5 kW

# Power supply

• 400 Vac

# Degree of protection

- Standard IP55
- IP56 (optional)

# Motor mounting

• B3; B5; B14

# Thermal protection

- Silicon sensor KTY 84-130
- Thermistor PTC 150
- Platinum sensor PT1000

# Main options

- Anti-condensate heaters
- Power supply 1~230V
- Double extended shaft
- External mechanical protection
- Rotor balancing grade B

# Forced ventilation


- Power supply 1 ~ 230 V (for sizes 71 to 100)
- Power supply 3 ~ 400 V (for sizes 112 to 132)

# Key benefits

- Highly accurate sensorless control technology
- Compact, economical & eco-friendly
- High dynamic response
- Energy savings
- High reliability
- High performance solution

Both Bonfiglioli packages are IES2 according to the International Efficiency of Systems (IES) classification for the drive-motor combination (IEC 61800-9-2).

# **Research & Development**



Bonfiglioli's global research and development create breakthrough solutions that integrate the most advanced mechanical, electrical and hydraulic technologies. They meet the most demanding application requirements and support our customers' growth.

More than 200 employees around the world are involved in the group's research and development.





# We support our customers' projects from beginning to end.

At Bonfiglioli, we believe that product development relies on passion, efficient processes, and the ability to understand our customers' needs accurately.

First, our team identifies the customer's requirements. We perform a detailed analysis based on our specific know-how in the various fields of application.

Using dedicated simulation tools, we can select the right products to shorten the development time.

The alignment phase allows us to adapt our proposal according to key factors of performance, installation and maintenance.



# The test centers at Bonfiglioli

Bonfiglioli's test laboratories support the various phases of the product life cycle, including development, certification and the production of solutions developed and manufactured in our plants around the world.

Our specialists are true partners to the R&D, technical and quality departments. They help validate each Bonfiglioli product from the smallest critical component to the overall solution.

The test centers regularly conduct additional tests to ensure the product durability and confirm the specifications declared during the official approval stage.







# **Quality, Health & Safety**



Our team is wholly dedicated to continuous improvement in the quality, safety and environmental sphere, throughout the entire value chain, from the smallest supplier to the end client.

Bonfiglioli management systems are certified ISO 9001: 2015, ISO 14001: 2015 and OHSAS 18001: 2007, while our products are covered by international certifications. Responsibility, excellence and continuous improvement are the basic elements that make us the favored partner of our clients and suppliers.





# Quality

Bonfiglioli is committed to achieving the highest ethical and quality standards. These standards are documented in the Bonfiglioli Quality Management System.

Our products are intended to generate value for our customers. We are committed to designing, manufacturing and supplying effective products and services that set a benchmark for quality in the industry.

Based on defined procedures and instructions, the Bonfiglioli Quality Management System has been established not only to ensure the ongoing quality of our products and processes, but also to guarantee continuous improvement.

Bonfiglioli has also implemented a Quality Policy which sets customer focus as a primary goal. The Quality Policy is used to set and deploy goals and objectives at every level of the organization. The fulfilment of these objectives is measured on a regular basis with appropriate performance indicators.



# Health & Safety: Sustainability starts with safety

Prevention of accidents and incidents is a key element of our company's sustainable strategy and an integral part of each one of our business processes. The successful management of risks is essential for protecting our employees and assets and thereby contribute therefore strengthening.







# **Global Presence**



Bonfiglioli is a market force with a presence spanning 22 countries on 5 continents. Our organization makes the most of geographic proximity to offer complete solutions combining efficiency and competence.











# We Are a Global Company

Thanks to an international network of sales branches and closely interconnecting production plants, we can guarantee the same high standards of Bonfiglioli quality anywhere at any given time. Aware that our direct presence in local markets is the key to long-lasting success, our family includes 20 sales branches, 13 production plants and more than 500 distributors around the world.

Our organization is always close by, offering complete and efficient solutions and supporting our customers with dedicated services, such as co-engineering or after-sales assistance.







# **Bonfiglioli Worldwide Locations**

#### Australia

#### Bonfiglioli Transmission (Aust.) Pty Ltd.

2, Cox Place Glendenning NSW 2761 Locked Bag 1000 Plumpton NSW 2761 Tel. +61 2 8811 8000

#### **Rrazil**

#### Bonfiglioli Redutores do Brasil Ltda.

Travessa Cláudio Armando 171 - Bloco 3 - CEP 09861-730 Bairro Assunção - São Bernardo do Campo - São Paulo Tel. +55 11 4344 2322

#### China

#### Bonfiglioli Drives (Shanghai) Co. Ltd.

#68, Hui-Lian Road, QingPu District, 201707 Shanghai Tel. +86 21 6700 2000

#### France

#### Bonfiglioli Transmission s.a.

14 Rue Eugène Pottier Zone Industrielle de Moimont II - 95670 Marly la Ville Tel. +33 1 34474510

#### Germany

#### **Bonfiglioli Deutschland GmbH**

Sperberweg 12 - 41468 Neuss Tel. +49 0 2131 2988 0

#### **Bonfiglioli Vectron GmbH**

Europark Fichtenhain B6 - 47807 Krefeld Tel. +49 0 2151 8396 0

#### **O&K Antriebstechnik GmbH**

Ruhrallee 8-12 - 45525 Hattingen Tel. +49 0 2324 2050 1

#### India

#### Bonfiglioli Transmissions Pvt. Ltd.

Mobile, Wind

AC 7 - AC 11 Sidco Industrial Estate Thirumudivakkam Chennai - 600 044

Tel. +91 844 844 8649

Industrial

Survey No. 528/1, Perambakkam High Road Mannur Village,

Sriperumbudur Taluk Chennai - 602 105

Tel. +91 844 844 8649

Industrial

Plot No.A-9/5, Phase IV MIDC Chakan, Village Nighoje Pune - 410 501

Tel. +91 844 844 8649

#### Italy

#### Bonfiglioli Riduttori S.p.A.

Headquarters

Via Giovanni XXIII, 7/A - 40012 Lippo di Calderara di Reno

Tel. +39 051 647 3111

**EVO - Industrial** 

Via Bazzane, 33/A - 40012 Calderara di Reno

Tel. +39 051 6473111

Mobile, Wind

Via Enrico Mattei, 12 Z.I. Villa Selva - 47100 Forlì

Tel. +39 0543 789111

#### Bonfiglioli Italia S.p.A

Via Sandro Pertini lotto 7b - 20080 Carpiano

Tel. +39 02 985081

#### Bonfiglioli Mechatronic Research S.p.A

Via Unione 49 - 38068 Rovereto Tel. +39 0464 443435/36

#### **New Zealand**

#### Bonfiglioli Transmission (Aust.) Pty Ltd.

88 Hastie Avenue, Mangere Bridge, 2022 Auckland PO Box 11795, Ellerslie Tel. +64 09 634 6441

#### Singapore

#### Bonfiglioli South East Asia Pte Ltd.

8 Boon Lay Way, #04-09, 8@ Tadehub 21, Singapore 609964 Tel. +65 6268 9869

#### Slovakia

#### Bonfiglioli Slovakia s.r.o.

Robotnícka 2129 Považská Bystrica, 01701 Slovakia Tel. +421 42 430 75 64

#### **South Africa**

#### Bonfiglioli South Africa Pty Ltd.

55 Galaxy Avenue, Linbro Business Park, Sandton, Johannesburg, 2090 South Africa Tel. +27 11 608 2030

#### Spain

#### Tecnotrans Bonfiglioli, S.A.

Pol. Ind. Zona Franca, Sector C, Calle F, nº 6 08040 Barcelona Tel. +34 93 447 84 00

#### **Turkey**

# Bonfiglioli Turkey Jsc

Atatürk Organize Sanayi Bölgesi, 10007 Sk. No. 30 Atatürk Organize Sanayi Bölgesi, 35620 Çiğli - Izmir Tel. +90 0 232 328 22 77

#### **United Kingdom**

#### Bonfiglioli UK Ltd.

Unit 1 Calver Quay, Calver Road, Winwick Warrington, Cheshire - WA2 8UD Tel. +44 1925 852667

#### IISA

#### Bonfiglioli USA Inc.

3541 Hargrave Drive Hebron, Kentucky 41048 Tel. +1 859 334 3333

#### Vietnam

#### Bonfiglioli Vietnam Ltd.

Lot C-9D-CN My Phuoc Industrial Park 3 Ben Cat - Binh Duong Province Tel. +84 650 3577411



We have a relentless commitment to excellence, innovation and sustainability. Our team creates, distributes and services world-class power transmission and drive solutions to keep the world in motion.

#### **HEADQUARTERS**

Bonfiglioli Riduttori S.p.A. Via Giovanni XXIII, 7/A 40012 Lippo di Calderara di Reno Bologna (Italy)www.bonfiglioli.com







